



2019-2020 Bulletin for the M.D. Program





















TEL		
al.		
		1

The University2
USA Health3
Timeline5
USA College of Medicine 6
Facilities7
Admissions Information9
Curriculum Overview13
Objectives14
Curriculum Description16
Financial Aid22
Contacting the College of Medicine 25
Class of 2019 Residency
Appointments27
Academic Calendar32
Maps33
Policy of Nondiscrimination35

THE UNIVERSITY

The University of South Alabama — South, for short — is Mobile's only comprehensive research and teaching university. With an enrollment of more than 14,000 students and a workforce of nearly 7,000 employees, USA's leadership and innovation in education, research, service and healthcare make the University an economic driver and a catalyst for positive transformation around the state of Alabama and along the Gulf Coast.

South has awarded more than 90,000 degrees since its founding in 1963. The University's faculty promote an environment where curiosity and discovery are given free rein in more than 100 fields of study that include business, the liberal arts, education, engineering, computing, the sciences and healthcare.

Classified as a high research activity university by the Carnegie Classification of Higher Education, USA's advanced degree offerings include doctorates in audiology, business, computing, educational leadership, engineering, marine sciences, medicine, basic medical sciences, nursing, physical therapy and psychology. Research is conducted at both the undergraduate and graduate levels, and

students work alongside faculty experts on an array of research projects in varied disciplines. In addition, the USA Technology & Research Park acts as an incubator for tech startups.

In addition to USA's outstanding academic programs, students enjoy a wide variety of social, cultural, entertainment and athletic activities that contribute to an outstanding college experience. The USA Jaguars men's and women's athletics teams compete in 17 Division I sports within the Sun Belt Conference. Intramural and club sports allow all students the opportunity to participate at a level that suits their abilities. The Student Recreation Center offers students, faculty, staff and alumni a comprehensive recreational opportunity in exercise, swimming, intramural sports and outdoor adventures, and the JagFit trail offers additional opportunities for the USA community and area residents to get fit while enjoying the outdoors.

USA is a place where students discover and strengthen their career passions and form connections that result in lifelong relationships. At South, we look at the world and see things that we have the power to change, affect and shape — together. So that's exactly what we do, every single day.



USA HEALTH

The University of South Alabama encompasses a comprehensive health system composed of two hospitals — USA Health University Hospital and USA Health Children's & Women's Hospital — along with the USA Health Mitchell Cancer Institute and the USA Health physician practices. This combination of advanced healthcare services has improved the lives of countless residents throughout the Gulf Coast region.

As an academic health system, USA Health provides advanced and innovative patient care through its University hospitals and clinics, as well as first-class training experiences for the next generation of healthcare providers and scientists.



USA Health University Hospital is on the front line in delivering nationally recognized quality care to the area's most critically ill patients, with the region's only Level I trauma center and a burn center that provides care from injury to recovery. The life-saving care that stroke and heart patients receive has been recognized year after year by the American Heart Association. University Hospital also plays a key role in the education of tomorrow's healthcare providers, each year training hundreds of future professionals from the colleges of Medicine, Nursing and Allied Health Professions.

USA Health Children's & Women's Hospital, among a handful of freestanding hospitals in the United States devoted exclusively to the care of children and women, offers the region's most advanced neonatal

intensive care and pediatric intensive care units. The hospital delivers nearly 3,000 babies each year and specializes in highrisk OB/GYN patients. Hospital staff offer a variety of innovative programs for hospitalized children, teens and their families to meet their developmental, educational, social and emotional needs.

Combining cutting-edge research with advanced care, the USA Health Mitchell Cancer Institute fights cancer from the laboratory bench to the patient's bedside. With more than 40 clinical trials and 50,000 annual patient visits, MCI is the only academic cancer research and treatment facility on the upper Gulf Coast. In July 2017, MCI opened the Kilborn Clinic in Fairhope, Alabama, a 14,000-square-foot space that includes exam rooms, cancer treatment areas and physicians' offices.

USA Health Physicians Group includes nearly 200 physicians and provides more than 190,000 patient visits each year. It is the region's largest multispecialty practice and the only academic physicians group on the Gulf Coast. Physicians are on faculty at the USA College of Medicine, and the majority of USA Health clinics are now located in the Strada Patient Care Center, which contains 153 patient exam rooms, 16 nurses stations and seven educational conference rooms. The 133,000-square-foot building houses clinics for family medicine, pediatrics, neurosciences, surgical specialties, obstetrics & gynecology, orthopaedics and therapy services, as well as a breast and mammography center. USA Health continues to expand its physician footprint in Mobile.

The on-campus Student Health Center is staffed by physicians, nurse practitioners, registered nurses and licensed practical nurses dedicated to providing quality medical and educational services to the entire student body.

Services

These are some of USA Health's extensive services, programs and centers for research:

- Acute and Chronic Dialysis Units
- · Arnold Luterman Regional Burn Center
- Breast Care Center
- Cancer Research and Treatment
- · Cardiac Rehabilitation Program
- Cardiovascular Diseases Center

Services continued

- Center of Excellence for Health Disparities
- Center for Healthy Communities
- Center for Human Performance
- · Center for Lung Biology
- Center for Strategic Health Innovation
- · Center for Weight Loss Surgery
- · Center for Women's Health
- · Comprehensive Sickle Cell Center
- Coronary, Medical, Neurotrauma,
 Pediatric and Surgical Intensive Care
- Digestive Health Center
- · Epilepsy Monitoring Unit
- Fanny Meisler Level I Trauma Center
- Level III Neonatal Intensive Care Unit
- Maternal Fetal Medicine/High-Risk Obstetrics
- Neonatal Transport Service
- Pediatric Complex Care Clinic
- Pediatric Developmental Medicine (Autism Diagnostic Center)
- Pediatric Healthy Life Center
- Pediatric Transport Service
- Plastic Surgery Center
- Primary Care with Patient Centered Medical Home Designations
- Pulmonary Hypertension Program
- Regional Stroke Center
- Reproductive Endocrinology Center
- Small Baby Unit







TIMELINE

May 3, 1963	USA is founded by an act of the Alabama Legislature.
June 1964	USA opens its doors to the students of Mobile County and the state of Alabama.
1965	The Association of American Medical Colleges and the American Medical Association send representatives to USA to assess the possibility of establishing a medical school there.
August 1969	A resolution of the Alabama Legislature supports establishment of a medical school under the auspices of the University of South Alabama.
1970	\$4.5 million committed by City and County to establish USA College of Medicine.
November 1970	Mobile General Hospital is transferred to the University.
May 1971	Dr. Robert M. Bucher named first dean of the College of Medicine.
January 1973	The charter class of 25 students enter the College of Medicine.
April 1975	Mobile General Hospital renamed University of South Alabama Medical Center.
September 1978	The University's first Ph.D. program — in Basic Medical Sciences — is initiated.
January 1983	The USA Children's & Women's Hospital is established.
August 1987	The former Providence Hospital is acquired by the University to house programs of the colleges of Allied Health Professions, Medicine and Nursing.
June 1990	The University acquires Doctors Hospital and Knollwood Park Hospital.
October 2001	Dedication of the USA Children's Park, a 16-acre park at USA Children's & Women's Hospital displaying bronze sculptures celebrating children and families.
March 2008	Plans for USA Children's & Women's Hospital expansion approved by USA Board of Trustees.
November 2008	Dedication of the USA Mitchell Cancer Institute building, representing an investment of more than \$135 million, including \$75 million in construction and equipment.
November 2010	Groundbreaking on USA Children's & Women's Hospital expansion.
May 3, 2013	50th anniversary of USA's founding and 40th anniversary of College of Medicine.
April 2016	USA Mitchell Cancer Institute breaks ground on Kilborn Clinic in Fairhope.
July 2018	SouthFlight returns to University Hospital.
August 2018	USA Medical Center renamed USA Health University Hospital.
December 2018	Ground broken on Fanny Meisler Trauma Center at USA Health University Hospital.
June 2019	Small baby unit opens at USA Health Children's & Women's Hospital.

USA COLLEGE OF MEDICINE

The University of South Alabama College of Medicine is an expanding network designed to provide all facets of medical education, research and patient care. Candidates for M.D. and Ph.D. degrees study basic medical sciences in the Medical Sciences Building (MSB) on USA's main campus. Medical students spend the last two clinical years training in USA Health hospitals and clinics, as well as in rotations with community physicians.

During its history, the College of Medicine has supplied one-third of the physicians in the Mobile area. It enrolls more than 70 medical students each year, selected from more than 1,100 applicants, and provides graduate medical education training to more than 240 residents and fellows. A doctoral program in basic medical sciences opens doors to academic careers in universities or medical institutions, or to research or administrative positions in government, nonprofit or industry settings.

USA Health University Hospital and USA Health Children's & Women's Hospital serve as the primary patient care facilities for the College of Medicine. Other clinical training facilities are located at the Strada Patient Care Center, USA Health Mitchell Cancer Institute, USA Health Stanton Road Clinic, and at a number of family medicine preceptor sites throughout Alabama.

Mission Statement

As a diverse community focused on the science and practice of medicine for Alabama, the central Gulf Coast, and beyond:

We educate, We discover, We serve.

Vision Statement

To excel as a College of Medicine recognized for its education, diversity, outreach, discovery, compassion and service.

Doctor of Medicine (M.D.) Degree Program

The College of Medicine is a member of the Association of American Medical Colleges (AAMC). The M.D. program is accredited by the Liaison Committee on Medical Education (LCME). Residency and fellowship programs at USA Health are affiliated with the College and are accredited by the Accreditation Council for Graduate Medical Education (ACGME).

The educational design of the M.D. program is a competency-based curriculum across all four years, with the first two years of medical school comprising an integrated organ systems-based approach. The first two years are largely taught on USA's main campus in the Medical Sciences Building and the adjacent Small Group Learning Center. The last two years of medical school are held in USA Health hospitals and care centers, as well as in offices of community physicians, and expand the students' education in the surrounds of full-time patient care.

Throughout all four years, students are given the opportunity to participate in various student initiatives including many discipline-oriented interest groups, the Wellness Program, and the USA Student-Run Free Clinic. Community service, a required component of undergraduate medical education, offers medical students opportunities to volunteer in Mobile and the surrounding area. Not only is community service a great break from the rigors of medical school, but it also allows students to learn more about the populations they serve.

During medical school, students have the opportunity to take part in research projects in both basic and clinical science arenas. In addition, students may participate in overseas clinical electives.

FACILITIES

The administrative offices and primary classroom facilities of the College of Medicine are located on USA's main campus, while clinical training facilities are primarily located at our hospital campuses. Numerous buildings used as educational and research facilities are being enhanced to accommodate our expanding programs in education, research and patient care.

Charles M. Baugh Biomedical Library

The Charles M. Baugh Biomedical Library supports medicine, nursing and allied health and holds standard reference works. It contains standard reference works in print, along with discipline-specific journals and books. An extensive collection of electronic resources including books, journals and databases - are available through the Biomedical Library's web site, southalabama.edu/departments/ biomedicallibrary/. Materials can be found in the University libraries' online catalog, SOUTHcat (click on Catalog Search), or the University libraries' e-resource locator (click on Journals tab in the front page Search box). The Biomedical Library provides access to online databases in the health sciences and to resources not in the Biomedical Library collection via interlibrary loan. Other services include reference assistance, document delivery service, literature searches, and individual and group instruction on use of the library's resources and research processes. Computer access and individual and group study rooms are also available.

Central Services and Administration Building (CSAB)

The office of the Vice President for Medical Affairs and Dean of the College of Medicine is located on the first floor of the CSAB. The Office of Medical School Admissions, Risk Management and Continuing Medical Education – as well as other administrative offices of the College of Medicine – are also located here.

Children's & Women's Hospital

Children's & Women's Hospital is a fullservice acute-care medical/surgical hospital. Officially opened and dedicated in September of 1997 and recently expanded, it is one of only five freestanding hospitals in the United States dedicated to the healthcare of children and women. With some 2,600 deliveries annually, it is Mobile's leader in births. Children's & Women's Hospital has the region's only neonatal and pediatric intensive care units, both specially equipped and staffed to provide the most advanced care for premature, critically ill and critically injured children. The NICU includes a recently opened small baby unit providing specialized care for infants born at 28 weeks gestation or sooner. The high-risk OB unit and the Labor/Delivery/Recovery unit are the regional referral centers for highrisk obstetrical patients for the central Gulf Coast. This hospital also features the awardwinning USS Hope infusion center, which uses "distraction therapy" to give young patients the feeling of traveling in a submarine during their visit. The Geri Moulton Children's Park, located in an adjacent wooded setting and filled with more than 50 life-size bronze sculptures of children and families, provides a tranquil place for patients and the community to enjoy, as well as a beautiful entrance to the hospital.

Mastin Patient Care Center

The Mastin Patient Care Center, located directly behind University Hospital, houses surgery and internal medicine specialty clinics, administration offices, faculty offices, small classrooms, a satellite location for the Office of Student Affairs, and department conference areas.

Medical Sciences Building (MSB)

The Medical Sciences Building features two lecture auditoriums, the Gross Anatomy Laboratory, the Clinical Skills Laboratory, teaching laboratories and conference areas that can accommodate small groups or entire classes. There are also faculty research laboratories and offices. The offices of Student Affairs and Educational Technologies and Services are located on the first floor of this building. The Division of Medical Education is located on the second floor.

Mitchell Cancer Institute (MCI)

The Mitchell Cancer Institute provides exceptional cancer care through innovative treatment while also conducting both clinical and basic research. A major goal of the Mitchell Cancer Institute is to bring state-ofthe-art cancer treatment technology to the region, including the area's only CyberKnife, to provide patients with precise and effective cancer treatment options. The MCI Pharmacy offers convenient medications, including oral chemotherapeutics for patients.

Mitchell Cancer Institute Kilborn Clinic

Nestled in the heart of Fairhope, Alabama, the Kilborn Clinic offers medical oncology and radiation oncology clinics and provides the most comprehensive, cutting-edge chemotherapy and radiation treatment for those battling cancer.

Moorer Clinical Sciences Building

This 20,000-square-foot facility provides office, research, conference and teaching space for the College of Medicine at the University Hospital campus. The Department of Pathology and the USA Comprehensive Sickle Cell Center also occupy this building.

Stanton Road Clinic

The Stanton Road Clinic, adjacent to University Hospital, is an 11,600-square-foot facility providing ambulatory services for clinical departments and continuing clinics for residents and fellows. Stanton Road Clinic was recognized as a Level 2 patient-centered medical home in 2018.

Strada Patient Care Center

Many of USA Health's physician clinics are now located in the Strada Patient Care Center, located across from Children's & Women's Hospital. It contains 153 patient exam rooms, 16 nurses stations and seven educational conference rooms. The 133,000-square-foot building houses clinics for family medicine, pediatrics, neurosciences, surgical specialties, obstetrics and gynecology, orthopaedic surgery and therapy services, as well as a breast and mammography center.

University Hospital

University Hospital is the primary inpatient site for adult care in the clinical educational programs for medical students and residents. The acute-care hospital is a referral center for southern Alabama, southern Mississippi and portions of northwest Florida. University Hospital provides a variety of patient services ranging from critical and trauma care to elective surgery. At University

Hospital, emergency patients are treated in the region's only Level I Trauma Center. Patients in the Arnold Luterman Regional Burn Center benefit from the Center's highly skilled staff and research in areas such as the development of artificial skin. The Cardiovascular Disease Center provides early detection, intervention, and management of heart disease. This hospital has been operated continuously since 1831 and has provided medical education for more than a century.

Affiliations

The College of Medicine has training affiliations with local hospitals and healthcare providers in Mobile, the Gulf Coast region and rural Alabama to broaden clinical training opportunities for its medical students.



Overview

The philosophy of the curriculum leading to the Doctor of Medicine degree is to impart the fundamental knowledge upon which medicine is based. The basic objective is to prepare students so that after further specialized training they may follow a variety of careers in the private practice of medicine, teaching, research, medical education or medical administration.



The Committee on Admissions is charged with the final responsibility for selecting students with superior academic, personal, and moral attributes who have demonstrated a strong motivation for the study of medicine and who show by other measures a strong promise to develop into competent physicians. The committee is charged with the responsibility of selecting the best qualified students without regard to age, race, religion, nationality, sexual orientation or gender, a selection that is not influenced by political or financial factors.

Detailed information on admission to the College of Medicine can be found at southalabama.edu/colleges/com/futurestudents

Preparation for the Study of Medicine

Since the medical profession needs individuals with a wide range of talents and

academic backgrounds, both science and nonscience majors will be considered. Ninety (90) semester hours from an accredited college or university are required, and a Baccalaureate degree is preferred.

The following required college courses (including laboratory work) must be completed prior to matriculation and must be completed at an accredited college or university in the United States.

- General Chemistry with Lab: Two semesters or three quarters.
- Biology with Lab: Two semesters or three quarters.
- Mathematics (Calculus is recommended):
 Two semesters or three quarters.
- Organic Chemistry with Lab: Two semesters or three quarters.
- Physics with Lab: Two semesters or three quarters.
- Humanities: Two semesters or three quarters.
- English Composition or Literature: Two semesters or three quarters.

The following courses are recommended, but not required: Biochemistry (may substitute for Organic Chemistry II), Psychology, Computer Science and Genetics.

Preparation in foreign universities must be supplemented by one or more years of work in an approved college of arts and sciences or institute of technology listed in the current directory of Accredited Institutions of Post-Secondary Education published by the American Council on Education.

The Application Process

All applicants are required to take the Medical College Admission Test (MCAT) and apply to medical school through the American Medical College Application Service (AMCAS).

AMCAS begins accepting applications on June 1 of each year. Completed applications and all materials, including official transcripts, must be submitted to AMCAS no later than November 1. If the application is submitted after the deadline, the student must contact the school directly and obtain permission for AMCAS to process the application.

AMCAS offers a Fee Assistance Program

for students with documented need. Those students granted a fee waiver will automatically qualify for a secondary application fee waiver from the College of Medicine.

All U.S. citizens who apply and international applicants with permanent resident status will be sent a secondary application. The information and documentation that students furnish will provide the Admissions Committee with an opportunity to learn more about each candidate. A \$75.00 non-refundable application fee must accompany the application form.

The Selection Process

In the early phase of the selection process, the Admissions Committee relies on objective criteria such as grade-point average, MCAT scores, substance and level of courses taken, trend in academic performance, pre-health advisory review, extracurricular activities and state of residence.

Once the student's credentials have been favorably reviewed, the applicant is invited to interview with members of the Admissions Committee. Approximately 200 applicants are invited for interviews. Applicants are interviewed by members of the Admissions Committee and ad hoc interviewers. Each interview is scheduled for 30 minutes. The interviewers are supplied with the AMCAS profile of the applicant and an evaluation form. In addition to the interviews, applicants have an opportunity to tour the medical school and



selected clinical facilities, as well as meet with current medical students.

The Admissions Committee interview evaluates the applicant's abilities and skills necessary to satisfy the nonacademic requirements established by the faculty, and the personal and emotional characteristics that are necessary to become a competent physician. Specifically, the applicant's communication, empathy, leadership, team-orientation, previous life and work experiences, research experience, regional bilingual language proficiency and sensitivity to our multicultural society are evaluated.

Acceptance

The College of Medicine's goal is to select candidates who have the potential to address the wide spectrum of needs that the medical profession faces. Candidates who have been accepted must notify the school of their decisions within two weeks of the offer. If further information is needed to expedite a decision, students are encouraged to call and seek clarification.

Deferred Admission: It is possible, under special circumstances, for an applicant who is offered a position in the freshman class of the College of Medicine to request a deferral of the start of their medical studies for one or two years. A written request that describes the reason for the deferral should be received by the Office of Admissions no later than June 1.

Approval of a request to defer will be based on the perceived validity of the reasons set forth by the student. Deferred applicants may not seek nor accept admission at any other school for the deferred entering class year.

Early Decision Program (EDP)

The College participates in the EDP operated by AMCAS. This program is designed for competitive students who have narrowed their selection down to a single choice. The chief benefits include the security of having an early guaranteed position, reduced application and travel fees involved in applying to multiple institutions, and the opportunity to begin financial planning as soon as possible. Students applying as Early Decision candidates should be competitive on a national level. The EDP is limited to residents of Alabama, the Florida Panhandle, and the Mississippi Gulf Coast counties, which are eligible for in-state tuition.



Procedures for regular admission apply to the EDP with the following exceptions:

- Candidates must indicate the EDP intention on the AMCAS application.
- A completed AMCAS application must be received by August 1.
- MCAT scores must be available by September 1.
- Under the EDP guidelines, applicants agree to apply to one medical school and attend that medical school if offered an acceptance.
- Candidates will receive notification of the outcome by October 1.
- Early Decision Program candidates are required to have a minimum composite MCAT score of 503 and a grade-point average of 3.50. However, having the minimum requirements only allows a student to be considered for an EDP interview. It does not guarantee an interview.

Candidates who are not accepted through the EDP are placed in the regular applicant pool and are free to apply to other medical schools.

Advanced Standing Transfers

Opportunities to transfer to our school are limited to the third year on a space-available basis. Transfer spaces are rarely available due to a very low attrition rate.

All transfer applicants should be currently enrolled in good standing at an LCME-accredited medical school and must have a compelling reason to transfer. Students who are attending non-LCME accredited medical schools, offshore medical schools or osteopathic schools will not be considered.

Students who believe they meet these requirements should submit a request for

consideration, including school presently attending and reason for requesting transfer, to Nancy Dunn at ndunn@southalabama.edu.

Technical Standards for Admission

Because the M.D. degree signifies that the holder is a physician prepared for entry into the practice of medicine within postgraduate training programs, it follows that graduates must have the knowledge and skills to function in a broad variety of clinical situations and to render a wide spectrum of patient care.

Candidates for the M.D. degree must have somatic sensation and functional use of the senses of vision and hearing. Candidates' diagnostic skills are also lessened without the functional use of the senses of equilibrium, smell and taste. Additionally, they must have sufficient exteroceptive sense (touch, pain and temperature), and sufficient proprioceptive sense (position, pressure, movement, stereognosis and vibratory). They must be able to consistently, quickly and accurately integrate all information received by whatever sense(s) employed, and they must have the intellectual ability to learn, integrate, analyze and synthesize data.

The technical standards are published in the College of Medicine Admissions Policies and Procedures Manual, which is provided to all faculty, administrators and students who are participating in the admissions process. The technical standards are reviewed annually by the Assistant Dean for and Director of Admissions and presented to the Admissions Committee for modification if necessary and for approval. Students who do not meet all of the technical standards must submit documentation of disability and application for reasonable accommodation to the Office of Student Disability Services at the University of South Alabama.



Early Assurance Programs

Diversity Recruitment and Education for Admission into Medicine (DREAM) Program

The Diversity Recruitment and Enrichment for Admission into Medicine (DREAM) program is a seven-week summer medical school preparatory curriculum that emphasizes MCAT preparation and exposure to the rigors of medical school.

Participants of the DREAM program will become familiar with the process for applying to medical school, gain an understanding of the MCAT test and its content, develop skills as critical thinkers, observe clinicians within a clinical setting and be involved in professional development. Participating scholars will earn a seat in the USA College of Medicine first-year class upon meeting admission criteria.

Highly motivated and academically driven students are encouraged to apply to the DREAM program. Residents of Alabama and designated service areas in Florida (Escambia and Santa Rosa counties) and Mississippi (George, Greene, Harrison, Jackson, Perry and Stone counties) are given priority.

To be eligible for the DREAM program, students must have completed two years in a pre-med curriculum with a minimum of eight hours in biology with lab, chemistry with lab, and math up to calculus; have an overall GPA of 3.4 or higher, Math and Science GPA of 3.0 or higher, and ACT score of 20 or higher; and be underrepresented in the medical community or disadvantaged based on family income, community resources or other self-determined status.

For more information, email LoRen Burroughs at lburroughs@southalabama.edu

or visit southalabama.edu/colleges/com/administration/diversity/dream.html.

SouthMed Prep Scholars Program

The SouthMed Prep Scholars Program is a pre-medical school enrichment program designed for a select number of talented and academically competitive college students identified in their freshmen and sophomore years of undergraduate studies who aspire to become physicians. Students are enrolled at one of our partnering institutions: Dillard University, Morehouse College, Spelman College, Tuskegee University and Xavier University. During their junior and senior years, students attend the program at the USA College of Medicine for eight-week summer sessions that focus on research, MCAT preparation, shadowing, professional etiquette, personal statement development and understanding the interview process.

To qualify, students must have a cumulative high school grade point average of at least a 3.5 and an ACT score of 26 or SAT score of 1170-1200 (critical reading plus math).

Participating scholars who obtain the specified GPA and MCAT scores will be offered a position in the USA College of Medicine first-year class following completion of their undergraduate degree and prerequisites.

For more information, visit southalabama.edu/colleges/com/administration/diversity/southmed.html or email LoRen Burroughs at lburroughs@southalabama.edu.

Early Acceptance Program

The Early Acceptance Program is for qualified high school graduates interested in a career in medicine. Participants must maintain a specific grade-point average during college and meet all other requirements for entering medical school at the University of South Alabama. Annual evaluations of EAP student performance takes place each spring. Additional information can be found at southalabama.edu/departments/admissions/earlyacceptance/

For further inquiries regarding the admissions process, e-mail Nancy Dunn at ndunn@southalabama.edu.

CURRICULUM OVERVIEW


The curriculum at the USA College of Medicine focuses on the concept of education across the continuum. It is fueled by the challenge in medical education of how best to move the matriculating medical student along the pathway to becoming a competent physician and lifelong learner. The job is complex as young physicians must be able to satisfy an ever increasing level of competency in all aspects of their profession. The goal at the College of Medicine is to provide a dynamic plan of learning expectations and awareness in training of what needs to be accomplished toward expertise of becoming a competent physician.

The educational learning objectives are framed around the six core competencies for medical training delineated by the Accreditation Council for Graduate Medical Education and American Board of Medical Specialties in 1999. The College of Medicine curriculum is devoted to the integrated instruction of all competencies beginning in the first week of medical school. Replacing traditional discipline-based basic science courses, instruction commences with a two-year sequence of modules devoted to different organ systems.

Using the cardiovascular system as an example, students learn basic medical knowledge covering the structure, function and pathology of the heart and medical treatment of heart conditions. At the same time students learn to monitor and evaluate heart sounds and interpret other diagnostic tests while acquiring professional and interpersonal communication skills needed for accurate diagnosis, documentation of care and relating effectively with heart patients.

Years three and four of training also changed significantly in the competency-based, integrated curriculum. The objectives, pedagogy, and assessment of all clinical rotations are integrated to satisfy the continuum and to optimally prepare students to enter residency programs with previously established competency-driven curricula. In addition, the focus on vertical training that intensifies the clinical experience introduced into the first two years expands the delivery of basic medical knowledge and its application into clinical settings.

The goal of engaging students in a holistic curriculum across the full four years of medical school at USA has improved training and competency in all areas that define the science and art of doctoring. Progress toward the synthesis of skills into observable behaviors related to each competency are carefully assessed in a series of milestones designed to achieve national standards of excellence at every level of training during the entire undergraduate medical education program.



COLLEGE OF MEDICINE OBJECTIVES

Upon completing the Doctor of Medicine degree, students will have successfully demonstrated, through appropriate measures, an understanding of the six core competencies of medical practice defined by the Accreditation Council for Graduate Medical Education. These include:

Patient Care

PCI: Demonstrate proficiency in the delivery of patient care. The demonstrated skills include:

- Collecting an accurate patient history
- Appropriately interpreting a patient history
- Conducting physical exams appropriate to individual patients
- Creating a prioritized differential diagnosis based on findings

PC2: Accurately perform medical, diagnostic and surgical procedures for patient care.

PC3: Deliver evidence-based and patientcentered care for all patients, using and interpreting appropriate laboratory data, imaging and other diagnostic tests.

PC4: Assist patients with implementing an evidence-based strategy for promoting a healthy lifestyle and disease prevention.

PC5: Develop and apply therapeutic strategies to manage acute and chronic medical conditions.

PC6: Create organized and prioritized patient treatment plans.

Medical Knowledge

Upon completing the Doctor of Medicine degree, students will have successfully demonstrated, through appropriate measures, their knowledge of the:

MKI: Anatomic and cellular structure of organ systems in the body, their molecular, biochemical and physiologic functions and mechanisms for homeostatic control across the lifespan.

MK2: Pathogenic mechanisms, epidemiologic bases and clinical presentations of human disorders.

MK3: Indications, contraindications and cost-effectiveness of common diagnostic and laboratory procedures.

MK4. Appropriate pharmacotherapeutic agents and non-pharmacotherapeutic treatments for preventative, curative and palliative management of clinical conditions.

MK5: Scientific basis, interpretation, reliability and validity of common diagnostic and therapeutic modalities.

MK6: Ethical, cultural, economic, social and behavioral determinants of health.

MK7: Elements of scholarly scientific research and analytical thinking skills required to critically appraise literature and select credible information resources in the practice of evidence-based medicine.

Interpersonal and Communication Skills

ICSI: Demonstrate the ability to effectively communicate with patients and their appropriate caregivers in order to:

- Accurately collect all aspects of a patient history.
- · Convey treatment options.
- Discuss pertinent prevention, wellness, and behavior modifications.
- Deliver appropriate patient education.

ICS2: Demonstrate the ability to recognize the importance of cultural diversity, varying backgrounds and lifestyles of patients, their families, and other healthcare professionals and to communicate effectively with those groups free of adverse bias and emotions that could negatively impact patient care.

ICS3: Work collaboratively, effectively and respectfully with peers, consultants and other members of a healthcare delivery team.

ICS4: Maintain appropriate, timely, and legible

medical records to facilitate the exchange of health information.

ICS5: Demonstrate the communication skills necessary to gain patient participation in shared decision-making and plan of care.

Practice-Based Learning and Improvement

PBLI 1: Critically evaluate one's own performance to identify personal strengths, deficiencies, expertise and limits of knowledge and to use personal reflection and growth to improve patient care.

PBLI2: Apply strategies to seek and deliver performance feedback for personal betterment and enhancement of patient care.

PBLI3: Apply information technology to optimize learning.

PBLI4: Set personal learning and improvement goals and develop strategies to achieve them, focusing on the importance of continuous improvement as an enhancement of patient care.

PBL5: Identify and apply strategies for stress relief, coping, and developing resilience as a lifelong physician-learner.

Professionalism

P1: Demonstrate high ethical standards in the practice of medicine including, but not limited to: honesty, integrity, respect, compassion and

empathy for all people.

P2: Demonstrate respect for the needs of all patients regardless of socioeconomic background, ethnicity, lifestyle and culture through accountability, advocacy, responsiveness, sensitivity, and compassion that supersede self-interest.

P3: Demonstrate accountability to society and profession.

Systems-Based Practice

SBP1: Describe specific details of systems-based practice to include:

- Multiple layers of the healthcare system that impact care delivery to a patient and populations.
- Organizational financing and its impact on patient care.
- Risk-benefit analysis involved in costeffective care.
- · Maximization of ancillary resources.

SBP2: Define systematic approaches to identify and reduce medical error.

SBP3: Apply skills needed to work in interprofessional teams in order to enhance patient safety and improve patient care.

SBP 4: Work among inter-professional healthcare delivery teams relevant to different specialties in order to optimize patient-centered care.



YEARS ONE AND TWO

Foundations of Human Health Module

Foundations of Human Health introduces the principles of basic and clinical sciences and lays the foundation for medical practice. It provides students with tools to effectively master application-based material in the subsequent systems-based modules. Students will develop the ability to identify key principles of human health and disease in both the internal biologic milieu and the external environment. Basic mechanisms of human biology, psychology and social systems are developed, as all are essential to clinical reasoning, problem solving, patient-centered care and systems-based practice.

Throughout this module students will engage in lectures, team-based learning sessions, independent study and clinical experiences. These activities will provide students with opportunities to strengthen communication skills, observe and participate in systems-based practice, and exercise practice-based learning techniques in a variety of settings that require and foster professional behavior and personal integrity.

Musculoskeletal Module

This module uses an integrated curriculum of basic science and clinical material to develop the students' knowledge and ability to describe and diagnose conditions of the skin and the musculoskeletal systems. In order to cultivate this ability in the student, team-based and small-group learning exercises, lectures, anatomy labs, hands-on clinical skills labs, independent learning, clinical experiences, and the study of anatomic and radiological images will be utilized.

The module will begin with an introduction to dermatology, muscle and connective tissue. This will include illustrative cases that portray these tissues in normal physiology, development and aging, and disease. In the musculoskeletal segment, students will study the structures of the musculoskeletal system of the upper and lower extremity and head and neck, in both the normal and diseased states. At the end of the module, the students will have learned how to apply their emerging knowledge of normal and abnormal structure, as well as function of these tissues and systems in order to recognize and

University of South Alabama College of Medicine Curriculum																		
	JUL		AUG	SE	PT (OCT NO		DEC	JA			MAR	? AI	PR	N	1AY	JUN	
YEAR			ındatio man H		Mus	culoskeletal		Infectious Disease & Immunology			Cardiovascular System					Break or Research		
ONE			Threa	ds: Bioeth	nics; Scientif	ic Method; Evid	dence-Bas	sed Me	edicine; Bio	ostatistics/Ep	oidemiol	ogy/Po	pulation H	ealth,	Nutriti	on	Experience	
		L,				Clinical S	skills (Skill	s Instr	uction, OS	CE 1 and 2, C	LINIC 1)							
YEAR	Ear, Nose Respi & Throat Syste					Digestive System		- Oscience and			Endocrine and Reproductive Systems		MSD		LICANI E Duniu			
TWO	Research Experience		Threa	ds: Bioeth	nics; Scientif	ic Method; Evid	ence-Bas	ed Me	dicine; Bio	statistics/Epi	demiolo	gy/Popu	ulation Hea	ılth, Nı	utrition		USMLE Prep Step 1	
	<u> </u>					Clinical Sk	ills (Skills	Instru	ction, OSC	E 3 and 4, Cl	INIC 2)							
YEAR THREE	Family Medicine Clerkship			OB/GYN Clerkship					Psycl Clerk	hiatry sship	Neurology/ Selective Clerkship		Pediatrics Clerkship		OSCE 5			
YEAR FOUR	Acting Internship	ò		ecialty ation	Basic Science Elective	Vacation	Vacatio	en l	Elective	Elective	Electiv	'	ansition Residency	Elect	ive (Graduc	ition	

ultimately treat conditions associated with injury and/or illness. Given the nature and frequency of abnormal musculoskeletal conditions within our society, especially in geriatrics and sports, a comprehensive, interdisciplinary and holistic approach to the professional care for these individuals will be emphasized.

Infectious Disease & Immunology Module

The Infectious Disease & Immunology Module covers the immune system that defends the body against infection. Both of these systems affect all organ systems and are critical for human health. The module will focus on fundamental knowledge regarding the normal development, structure and function of the hematologic and immune systems, how these systems interface with infectious agents and how defects in these systems cause health problems such as cancer, immunodeficiency, allergy, autoimmunity and infection. Thus, the module will equip students to understand the cellular and molecular mechanisms underlying each disorder and will develop their ability to deliver appropriate patient care through proper diagnosis, treatment, management and prevention of these diseases.

Throughout the module, students will engage in lectures, small-group learning sessions, independent study and clinical experiences. These activities will provide students with opportunities to strengthen communication skills, observe and participate in systems-based practice and exercise practice-based learning techniques in a variety of settings that require and foster professional behavior and personal integrity.

Cardiovascular System Module

The Cardiovascular System Module is designed to provide students with an indepth survey of the cardiovascular system in health and disease, integrating concepts across disciplines. Each week in the seven-week module is topically focused and the week's content is framed by introduction and discussion of relevant clinical vignettes. Development and aging in the cardiovascular system, cardiac function and rhythmicity, regulation of blood pressure, vascular function and dysfunction, risk factors for and epidemiology of cardiovascular disease, basics of clinical treatment strategies, and disparities in access to healthcare will be discussed.

Students will master content through a

combination of learning strategies, including small-group learning, lectures, laboratories and independent self-study. In parallel, students will gain experience in developing patient history, as well as basic clinical skills relevant to assessment of cardiovascular function.

Urinary System Module

The Urinary System Module covers the kidneys and the urogenital system including ureters, urinary bladder and prostate. The lecture series of the module begins with the normal development and structure of the urogenital system, moves into the normal physiology of the kidney, introduces the action of pharmacological agents relevant to kidney function, and concludes with introduction of pathological processes of infectious, oncological and immune injury.

Throughout the module, students are engaged in learning activities that challenge them to explore further the mechanisms of disease, the application of basic principles of organ structure and function to disease states, and approaches to problem-solving in the consideration of ethical and medical issues confronting patients with kidney disease. The students will be schooled in the evaluation of kidney diseases through direct patient evaluation as well as the radiological and laboratory evaluation of kidney and urogenital structure and function.

Through both directed and independent learning venues, the students will have the opportunity to foster lifelong learning skills, develop effective communications skills, and practice the cooperative skills needed to address the complex modes of effective delivery of medical care expected in the future. In sum, students will be given a foundation of basic medical knowledge reaching from the cellular to the whole organ level and the means to apply mechanism of function and pathophysiology to understanding the care of patients with urogenital disease.

Ear, Nose & Throat Module

This module uses an integrated curriculum of basic science and clinical material to develop the student's knowledge and ability to describe and diagnose conditions of the head and neck from cranial fossa to larynx. We will use teambased and small-group learning exercises, lectures, anatomy labs, hands-on clinical skills

labs, independent learning, clinical experiences and radiological imaging. The module will begin with an introduction to head and neck embryology. This will contrast the abnormal with normal development. In the anatomical segment, students will study the 12 cranial nerves as related to head and neck structures and learn to recognize the signs and symptoms resulting from nerve lesions. In addition, the students will learn the microbiology, physiology and pharmacology of the upper respiratory region.

The goal of this module is to provide pre-clerkship medical students with a comprehensive pathophysiologic understanding of the head and neck. The knowledge and skills acquired in this module will ultimately enable students to appropriately evaluate, diagnose, treat and manage a broad spectrum of head and neck injuries and/or illnesses during their clinical years and beyond.

Respiratory System Module

The Respiratory System Module will introduce students to the anatomy, physiology and pathophysiology of the respiratory system with a particular focus on the lung's central role in gas-exchange and fluid balance. Normal and abnormal anatomy from the sinuses, oral/ nasopharynx and upper airways to the lower respiratory tract, including the structures of the chest wall and thoracic cavity, will be presented through the combined use of prosections and radiologic imaging. The mechanics of breathing as well as the impact of diseases of the airway, interstitum and pulmonary circulation on respiratory function will be taught using lecture, patient-oriented small group learning, clinical skills' labs and independent learning.

Students will be taught the cellular and molecular mechanisms involved in a broad category of lung diseases including obstructive disease, restrictive disease, pulmonary vascular disease, lung cancer and infections of the upper and lower respiratory tract. How these disease processes interact to alter gas-exchange leading to hypoxemia, hypercarbia and respiratory failure will be an integral part of this course. Students will also gain experience in the proper diagnosis, treatment and prevention of these respiratory diseases. The social impact of chronic respiratory disease on patients and their families, particularly for those with advanced disease, will also be highlighted

during interactions with actual patients and in small group learning sessions.

Digestive System Module

Studies in this module are focused on the mastery of clinical and scientific principles involving the normal anatomic and physiologic functions of the mouth, esophagus, stomach, small and large intestine, along with the role of the pancreas and hepatobiliary tree. Secretory, motility and absorptive functions throughout the upper and lower GI tract are a major focus of study. Students will also develop an understanding of nutritional and metabolism disorders that are secondary complications of gastrointestinal and/or hepatobiliary disorders.

Integration is achieved across all major medical basic science disciplines, as studies proceed throughout different portions of the digestive system at all levels, from molecular to cellular, to tissue, organ and organ system. Throughout the module, the mechanisms of normal function - including that of metabolism, nutrition and the normal microflora - are studied in contrast with abnormal or disease states in order to develop the foundation for understanding pathophysiologic mechanisms. Teaching methods include large group/lecture, small group, case based, learning activities, laboratories, computer simulations, self-study and experiences that foster the development of clinical skills and professional attitudes involving contact with patients in the clinic and hospital, as well as with simulated patients.

Neuroscience and Behavioral Science Module

The Neuroscience and Behavioral Science Module is a 12-week module designed to provide students with the knowledge and skills to understand and evaluate normal function, disease processes, injuries and psychiatric disorders of the human nervous system. The first 10 weeks of study focus on the anatomy, biology and function of the central and peripheral nervous systems as students learn the diagnostic methods and criteria, pathophysiology and treatments of prevalent and prototypical neurologic injuries and disorders. Training shifts in the final two weeks to behavioral science as students learn about the classification, clinical presentation, psychopathology and treatment of prevalent psychiatric conditions.

Upon completion of the module, students will have a fundamental understanding of the structure and function of the human nervous system, the clinical manifestations of common neurologic and psychiatric disorders, as well as treatments for these conditions. Students will learn to take an accurate neurologic history, conduct the essential elements of the neurologic exam, perform a psychiatric assessment, and develop interpersonal skills and professional attitudes expected in the practice of neurology and psychiatry.

Endocrine and Reproductive Systems Module

The Endocrine and Reproductive Systems Module will enable students to acquire and apply knowledge of human development and reproduction and endocrine homeostasis. Lectures, small-group discussions, self-study, laboratory work, clinical experiences and patient simulation exercises will be utilized to advance the students' understanding of the embryological and anatomical development of the reproductive tract and its physiological function, as well as the evaluation of the clinical presentation, prevention and treatment of male and female reproductive disorders, sexually transmitted infections and breast diseases. Students will participate in small group discussions of human sexuality and sexual dysfunction. They will also develop their clinical examination skills working with instructors trained in teaching female pelvic and breast exam and male genital examinations. In the latter portion of the course, students will apply knowledge of endocrinology to discuss the role of hormones in development, growth and metabolism as well as understand the pathology of endocrine disorders. Students will participate in small group conferences on diabetes, adrenal, thyroid, and calcium disorders as well as participate in clinical skills exercises in which these disorders are recognized.

Multisystem Disorders Module

The Multisystem Disorders Module focuses on diseases that affect the whole body or involve multiple organs (e.g., atherosclerosis, diabetes mellitus, vitamin deficiencies and HIV). Each day, a novel topic is interactively reviewed and discussed by a faculty expert in the field. Students and faculty use higher order board-style questions as a platform for discussion.

Students will apply basic science principles

to solve clinical problems involving multiple organ systems. They will integrate multiple, organ-specific manifestation of disease into a simple etiological and pathogenetic mechanism and formulate diagnostic and treatment strategies for diseases affecting multiple systems. Students will discuss basic science concepts of multisystem disorders in preparation for Step 1 and will be exposed to Step 1-like questions.

Clinical Skills

This course consists of formative instruction and interaction with simulated patients.

Learners are instructed on how to (1) conduct a patient encounter, (2) take a patient history, (3) perform the essential elements of physical and mental status examinations, and (4) document their findings in the form of a patient note.

The course content is coordinated to follow the sequence of pre-clerkship modules. The Clinical Skills course grade is determined by the final exam, an Observer-structured Clinical Examination (OSCE), which consists of four stations, each representing a different clinical encounter.

CLINIC 1

In the CLINIC 1 program, medical students in the first year are connected with physicians and caregivers in the local community to assist in developing their clinical skills. Students are exposed to the fields of Family Medicine, Pediatrics, OB/GYN and Internal Medicine. Students interview patients, take vitals, assist the staff, and eventually work toward taking a complete history and physical at the end of the first year. Students are required to complete a clinical logbook and reflective writings during their clinical experience. Students document patient diagnoses, treatment plans, and complete tasks to prepare them for their immersive third-year clinical year. Formative assessments from preceptors are included in the logbook and transferred to the competencybased evaluation of the Clinical Skills program. Students visit clinics six times during the year for a total of 24 clinic hours.

CLINIC 2

In the CLINIC 2 program, medical students in the second year are connected with physicians in USA hospitals and clinics as well as in the local community to assist in developing their clinical skills and offer future career exploration. Students may choose from a variety of specialties, some not included in the third- year clerkships, allowing early exposure to potential career paths. Students are required to complete a clinical logbook and reflective writings during their clinical experience. Students document patient diagnoses, treatment plans, and complete tasks to prepare them for their immersive third-year clinical year. Formative assessments from preceptors are included in the logbook and transferred to the competency-based evaluation of the Clinical Skills program. Students choose one rotation each semester and attend each rotation three times for a total of 24 hours per academic year.

YEAR THREE

Third-year students rotate through seven clerkships over the course of their junior year:

Family Medicine (6 weeks)

The clerkship in Family Medicine teaches students about primary care and ambulatory medicine. It is unlike other core clerkships at USA, as the student will spend most of the rotation working one-on-one with a community faculty member in their private practice. In these offices, students will see a different population from that at the USA hospitals. This rotation will teach students how to care for many illnesses in the office setting so hospital admission can be avoided. Departmental faculty will teach concepts of preventive medicine, population medicine, health policy and chronic disease management in didactic and activelearning methods. A two-stage interview of a standardized patient in an OSCE format allows students to demonstrate learned skills in chronic disease management in the outpatient setting. Medical students see firsthand the diversity and breadth of family medicine while learning patient care across the spectrum of specialties and in the context of comprehensive care.

Internal Medicine (12 weeks)

During the Internal Medicine clerkship, students are taught basic disease mechanisms and general principles of diagnosis and patient management. The student utilizes current medical literature in addition to standard texts for the acquisition of information. The student is responsible for the diagnostic evaluation and care of patients under the supervision of the attending physician and the ward resident. Rounds are made daily with the house staff and with the attending physician. The average team consists of one attending physician, one resident, two to three interns and three students. Didactic conferences, small-group learning exercises, case-based discussions, simulation exercises and board review lectures are provided each week on topics relating to common problems in medical diagnosis and patient management. Each student will also be assigned two inpatient ward rotations each four weeks in length. In addition, the student will complete four weeks of ambulatory medicine, which is composed of primary care medicine and sub-specialty exposure.

Neurology (4 weeks)

The Neurology rotation includes time on both inpatient and outpatient services, including performing hospital and Emergency Room consultations. The student will become proficient in performing a neurological examination and will learn the basic principles underlying diagnosis and management of most common neurologic disorders.

Obstetrics and Gynecology (6 weeks)

The Obstetrics and Gynecology rotation consists of Labor and Delivery, Night Float, High-Risk Obstetrics Clinic, Ambulatory Clinic, Gynecologic Surgery and Gynecologic Oncology. During this clerkship, the student experiences inpatient and outpatient care at USA Children's & Women's Hospital, Center Street Clinic, Women's Center, Mostellar Medical Clinic and Mobile Infirmary Medical Center. Students participate in pre-rounds with residents, rounds with attendings, vaginal deliveries, caesarean sections, laparoscopies, robotic surgeries, open abdominal cases and vaginal surgeries. Didactics consist of case-based learning activities during lunch on weekdays and then formal teaching on Friday's with team-based learning activities and simulation labs.

Pediatrics (8 weeks)

During the Pediatric clerkship, students rotate through ambulatory and inpatient settings. The ambulatory experience includes participation in the general pediatrics and pediatric subspecialty clinics. The inpatient experience includes student participation in the general pediatric wards, nursery and the pediatric hematology/oncology wards. During the clerkship, students participate in simulations, small group learning exercises and interactive lectures. Several didactic activities focus on the application of basic science in the pediatric clinical setting. The multiple clerkship experiences provide the students with ample opportunity for self-directed learning, cognitive application, practice of clinical skills and demonstration of required attitudes.

Psychiatry (4 weeks)

The student is taught basic signs, symptoms, etiology and management of psychiatric diseases during the Psychiatry clerkship. The clerkship includes exposure to adult inpatient and outpatient services, child and adolescent psychiatry, as well as consultation-liaison at the BayPointe facility of Mobile Mental Health, Inc. Working with patients' families, where possible, is an integral part of all services.

Another integral part of the clerkship is emergency psychiatry, since psychiatric illness is remarkably common in patients who seek care in the emergency room.

Surgery (8 weeks)

The clinical clerkship in Surgery consists of three two-week rotations on Trauma, Colorectal Surgery and General or GI Surgery, as well as a one-week rotation on CVT or at USA Children's & Women's Hospital, and a one-week elective. The goals of the clerkship are (1) to develop an understanding of the pathophysiology, evaluation and management of surgical problems commonly encountered in general practice; (2) to provide exposure to general surgery and the surgical subspecialties; (3) to develop basic technical skills; (4) to foster the interest of students considering a career in surgery. These goals are achieved primarily through teaching rounds, intraoperative teaching, supervised patient care and basic surgical skills labs, as well as team-based learning activities and lectures.

Third-Year Selectives

During the third year, medical students have the opportunity to spend one month in one of the third-year selective courses. These include Orthopaedic Surgery, Emergency Medicine, Pathology, Radiology, Research and Neurosurgery. This option enhances career exploration opportunities prior to the end of the third year. Students who opt to participate in a third-year selective do so in place of the Neurology clerkship. Neurology will be deferred to year four.

YEAR FOUR

The fourth year is composed of 10 fourweek elective rotations with 32 weeks required for graduation. All students must select one acting internship, one specialty and one basic science course in addition to the Transition to Residency course. Three rotations may be taken at sites away from the University.





FINANCIAL INFORMATION

Financial aid is available to all students who, due to economic circumstances, could not otherwise finance their medical education. The amount of assistance for which a student may qualify is determined by need analysis, i.e., a review and evaluation of the costs that are reasonable and necessary to sustain one's attendance, and the assets and resources available to the student.

The Free Application for Federal Student Aid (FAFSA) is used in making this determination. The law requires that a student maintain satisfactory progress in the course of study he or she is pursuing, in accordance with the standards and practices of the institution, to remain eligible for financial aid. The amount of assistance for which a student may qualify is determined not only by a student's demonstrated need, but also by the resources available to the University of South Alabama and the College of Medicine in any year.

Funds appropriated by the State and Federal Government for this purpose, general contributions and philanthropic gifts provided by alumni and other individuals are the sources from which student assistance is made available.

Forms of assistance available include loans, scholarships based on scholastic achievement and need, and selective scholarships that entail service obligations following graduation. Students and parents are encouraged to evaluate and to make plans regarding financial aid well in advance of registration. Please see the Financial Aid website: southalabama.edu/departments/finaid/com/.

LOANS

Federal student aid at the Professional Student level includes low interest rate loans, both need based and non-need based. Eligibility for most of these programs is based upon the "demonstrated financial need" of the student applicant and the applicant's family. However, financial need is not an eligibility criterion for the federal Stafford Unsubsidized Student Loan or the federal PLUS loan. Therefore, most federal student aid applicants will be eligible for some form of financial assistance through the federal student aid programs regardless

of demonstrated financial need. In order for eligibility to be determined federal student aid applicants must file a Free Application for Federal Student Aid (FAFSA) each year.

Federal Direct Loan Program

Federal Direct Loans are low interest loans that undergraduates, graduates and parents of dependent undergraduates may obtain from the Direct Lending Program. For Professional students they include the Federal Unsubsidized Stafford Loan and the Federal Grad PLUS Loan. These loan programs were created by Congress to help all eligible students – with and without financial need – pay for the student's educational expenses.

Direct Graduate PLUS Loans

Direct Graduate PLUS Loans are federally sponsored loans for students attending graduate school. With a Grad PLUS loan, you may borrow up to the full cost of your education, less other financial aid received including Federal Stafford loans. A credit check is required.

You can read about the different types of loans for professional students at <u>studentloans.gov</u>.

Emergency Loans

An Emergency Loan Fund is administered by the staff of the Office of Academic and Student Affairs. Loans of up to \$500 may be obtained for a period of up to 60 days for the purpose of alleviating an unanticipated financial need. There is no interest charged.

Applications are available in the office of Student Affairs (on campus or at University Hospital) and checks may be obtained at the Student Accounting Office in Meisler Hall two to three days after submission of the completed application.

As soon as the Emergency Loan is received, the student is encouraged to make appropriate financial arrangements with the staff in the Financial Aid office, parents, etc., for repayment. Because of the limited amount of money in the Emergency Loan Fund and the frequent use of it by medical students, it is very important that the payback deadline is met. In the unusual situation where the student believes there is a legitimate reason for being unable to



meet the deadline, he or she may petition the Associate Dean for Student Affairs in writing for a short extension. Payment should be made to staff in the Office of Student Affairs.

SCHOLARSHIPS AND AWARDS

The College of Medicine is pleased to grant a number of scholarships and awards based on academic performance and financial need. Other foundation-based scholarships are available by independent application based on selective criteria including diversity, community residence, and a commitment to primary care practice in underserved communities. More information regarding these opportunities is available through the College of Medicine Office of Admissions.

In addition to scholarships and various awards, eligible students are elected for four significant honors: Alpha Omega Alpha Honor Medical Society (Alabama Beta Chapter), the Gold Honor Society for Humanism in Medicine, the National Pathology Honor Society and Research Honors. These honors are based on academic and non-academic criteria including professionalism, leadership attributes, community and school service and extensive research in a selected science.

Freshman Scholarships

All incoming freshman medical students are considered for the following scholarships:

- Dean's Merit Scholarship
- · Dean's Achievement Scholarship
- Crampton Trust Scholarship

- Medical Alumni Association Scholarship
- The Clyde "Sid" Huggins Endowed Scholarship
- The Class of 1976 Medical Alumni Scholarship
- The Class of 1981 Medical Alumni Scholarship
- The Class of 1983 Medical Alumni Scholarship
- · Barbara Corcoran Endowed Award
- Ernest G. DeBakey Scholarship
- · The Premedical Scholarship
- Mobile County Foundation for Public Higher Education Scholarship For Excellence
- Samuel J. Strada Endowed Scholarship

College of Medicine Dean's and Crampton Trust Scholarships may be renewable for each of the four years of medical school. Other renewable scholarships are limited to students who are from specific counties in Alabama (Turner Trust Scholarships) or who are committed to practice in an underserved area of the state (Ernest G. DeBakey Scholarships).

W. Hudson and Sarah E. Turner Trust Medical Scholarships

Students from Houston, Dale, Henry and Geneva counties are eligible for the W. Hudson and Sarah E. Turner Trust Medical Scholarships.

Additional Scholarships, Awards and Honors

The College of Medicine is deeply appreciative of the generous support of the individuals, organizations and foundations that provide funding for all of these scholarships.

- Alpha Omega Alpha
- American Academy of Neurology (AAN) Award
- Dr. William James Atkinson, Jr. Memorial Endowed Scholarship
- Ritha Baliga Memorial Women's Medical Scholarship
- · Charles M. Baugh Award
- Black Physicians Scholarship
- Blue Cross/Blue Shield Scholarships
- · Claudette Box Scholarship
- L. W. Cave Family Endowed Scholarship
- · Ralph B. Chandler Scholarship
- · Cope Memorial Scholarship
- · John A. Desak Award
- · John Donald Memorial Award in Surgery
- Charlotte H. and Samuel Eichold Scholarship



- · Department of Emergency Medicine
- Edgar C. Fonde Scholarship
- Drs. Ron and Vicky Franks Endowed Scholarship
- · William A. Gardner Pathology Award
- · Glasgow-Rubin Achievement Citations
- Mr. and Mrs. Mendel P. Goldstein Memorial Scholarship
- · Christian Grinaker Memorial Scholarship
- Dr. Richard W. Gurich Memorial Endowed Scholarship
- Dr. Joseph G. Hardin Jr. Memorial Scholarship
- Dr. Robert A. Kreisberg Endowed Award of Excellence
- McGraw-Hill/Lange Medical Student Award
- · Donna B. Ledet Memorial Scholarship
- Adele Mantiply and Gerald Galle Pediatric Endowed Scholarship
- Stephanie A. Marsh Medical Scholarship
- · Mark K. McDonald Memorial Scholarship
- William S. McKnight Scholarship
- · Medical Alumni Leadership Award
- Medical Society of Mobile County
- Merck Award
- Meyer/Anderson Orthopedic Excellence Award
- H.C. Mullins Award in Family Practice
- · Department of Obstetrics and Gynecology
- Office of the Associate Dean for Medical Education & Student Affairs
- Department of Orthopaedics

- Department of Pharmacology
- James Pulliam Scholarship
- ProAssurance Award
- · Department of Psychiatry
- Regan Robinson-Young Memorial Scholarship
- Robert E. Russell Memorial Scholarship
- The Cooke-Scott Scholarship in Neuroscience
- · Semple Family Endowed Scholarship
- Society for Academic Emergency Medicine (SAEM) Award
- Lester Sockwell Scholarship
- · Student National Medical Association
- Daniel F. Sullivan Memorial Scholarship in Pediatrics
- · Taylor-Davis Scholarship
- Steven Karl Teplick, M.D., FARC Memorial Award
- Thornton Endowment for the College of Medicine
- Leonard Tow Humanism in Medicine Award
- W. Hudson and Sara E. Turner Trust Medical Scholarship
- Charles W. Urschel Scholarship
- USA Medical Faculty Guild Mendenhall Scholarship
- · Thaddeus H. Waterman Scholarship
- Drs. William T. and Francis A. Webb Memorial Scholarship
- · Virginia Webb Endowment
- Hollis J. Wiseman Award for Excellence in Pediatrics
- Thomas J. Wool, MD, Endowed Scholarship
- Ralph Denny Wright and Anne G. Wright Memorial Award

Armed Forces Health Professions Scholarship Program

Under this program, the student is commissioned a second lieutenant or ensign in the U.S. Army, Air Force or Navy in the inactive reserve. While in the program, the student receives a monthly stipend in addition to all tuition, mandatory fees and related academic expenses. The student incurs an obligation of one year of active commissioned service for each year, or fraction thereof, of program participation or a minimum of three years. Application is made directly to the military services. Please visit their individual websites.

U.S. Army <u>healthcare.goarmy.com</u>

U.S. Air Force airforce.com/healthcare

U.S. Navy <u>navy.com/navy/careers/healthcare</u>

CONTACTING THE COLLEGE OF MEDICINE

Dean's Office mailing address:

5795 USA Drive N, CSAB 170 University of South Alabama Mobile, AL 36688

John V. Marymont, M.D., M.B.A.

Vice President for Medical Affairs and Dean (251) 341-3030

Mary Townsley, Ph.D.

Senior Associate Dean (251) 460-6041 mtownsley@southalabama.edu

Timothy Gilbert, Ed.D.

Assistant Dean for Accreditation and Planning (251) 460-6597 tgilbert@southalabama.edu

Medical Education T.J. Hundley, M.D.

Associate Dean for Medical Education (251) 471-7891 tjhundley@southalabama.edu

Benjamin Estrada, M.D.

Assistant Dean for Medical Education (251) 405-5126 bestrada@health.southalabama.edu

Anthony Gard, Ph.D.

Assistant Dean for Curriculum Assessment and Evaluation (251) 460-6770 agard@southalabama.edu

Elizabeth Minto, M.D.

Director of Clinical Skills leminto@health.southalabama.edu

Jeffrey Sosnowski, M.D., Ph.D.

Assistant Dean for Curriculum Integration jsosnowski@southalabama.edu

Shannon Brown

COM Evaluation and Assessment Coordinator srbrown@southalabama.edu

Ashley Givens

Medical Student Education Specialist agivens@southalabama.edu



Charissa Moore

Medical Education Evaluation Specialist csmoore@southalabama.edu

Student Affairs Kelly Roveda, M.D.

Associate Dean for Student Affairs (251) 460-7174 kroveda@southalabama.edu

Marjorie Scaffa, Ph.D., OTR/L, FAOTA

Health and Wellness Counselor (251) 460-6961 mscaffa@southalabama.edu

Sharon Bull


Associate Director Financial Aid (251) 460-7918 shera@southalabama.edu

Frank Lucas

Associate Registrar (251) 460-7180 flucas@southalabama.edu

Karen Braswell

Supervisor Clinical Education (251) 471-7145 kbraswell@southalabama.edu



Office of Continuing Medical Education Sharrie Cranford, LMSW, MS

CME Director (251) 414-8080 scranford@southalabama.edu

Office of Graduate Medical Education Carole Boudreaux, M.D.

Assistant Dean, Graduate Medical Education (251) 471-7206 cboudreaux@health.southalabama.edu

Office of Admissions Mark Scott

Director of Admissions

Jonathan Scammell, Ph.D.

Assistant Dean for Admissions

USA College of Medicine

Office of Admissions 5795 USA Drive N., Room 339 Mobile, AL 36688 (251) 460-7176

Office of Diversity and Inclusion

R. Franklin Trimm, M.D.

Associate Dean for Diversity and Inclusion Assistant Vice President of Medical Affairs for Diversity and Inclusion (251) 341-4072 rftrimm@southalabama.edu

LoRen Burroughs, MPA

Coordinator, Diversity and Inclusion Programs (251) 341-4072 lburroughs@southalabama.edu

Office of Medical Alumni Relations Leila Nichols

Director of Development, Medical Affairs and Alumni Relations (251) 460-7491 leilanichols@southalabama.edu

USA COLLEGE OF MEDICINE CLASS OF 2019 POSTGRADUATE (RESIDENCY) APPOINTMENTS

Match Day is an important day for each graduating medical student. It also serves as a focus of celebration for each medical school. Across the United States, medical students simultaneously learn of the locations of the residency programs in which they will continue the next phase of their medical training.

The USA College of Medicine Class of 2019 successfully matched in a wide variety of specialties. Twenty-eight students (36 percent of the class) matched in primary care (internal medicine, family medicine or pediatrics). Eight students matched in emergency medicine and general surgery, while the remaining students matched in a number of other specialties including obstetrics and gynecology, psychiatry, anesthesiology, pathology and orthopaedic surgery.

A complete list of the match results is shown below.

Hala Omar Al-Safarjalani

Pediatrics

Tufts Medical Center - Boston, Massachusetts

Shivam Vipul Amin

Transitional Year (2019)
Presence Saint Francis Hospital Evanston, Illinois
Ophthalmology (2020)
University of Chicago - Chicago, Illinois

Joseph William Anderson

Orthopaedic Surgery University of South Alabama Hospitals -Mobile, Alabama

Christina Erin Artz* **

Transitional Year (2019)
Beaumont Health - Dearborn, Michigan
Dermatology (2020)
Henry Ford Hospitals - Detroit, Michigan

Calvin Charles Patrick Baker

Internal Medicine University of Alabama Medical Center -Birmingham, Alabama

Shelby Harper Bassett

Obstetrics & Gynecology LSU Health Sciences Center - Shreveport, Louisiana

Christel Doiron Bowman**

Family Medicine
Tuscaloosa College of Community Health
Sciences - Tuscaloosa, Alabama

Phillip George Brennan**

General Surgery
University of California San Francisco East Bay - Oakland, California

James Benjamin Burke III

Internal Medicine (2019)
Diagnostic Radiology (2020)
University of Tennessee College of Medicine Memphis, Tennessee

Natalie Brooke Carlisle* **

Pediatrics University of South Alabama Hospitals -Mobile, Alabama

Garrison Michael Carlos

General Surgery-Preliminary Stanford University Programs -Stanford, California



Philip Jeferson Cato

An esthesiology

University of Tennessee Graduate School of Medicine - Knoxville, Tennessee

Lauren Marie Chastain

Psychiatry

Palmetto Health Richland -

Columbia, South Carolina

Jemimah Ming Chen

Psychiatry

Tulane University School of Medicine -

New Orleans, Louisiana

Thomas Clayton Coleman

Internal Medicine

Greenville Health System/University of South Carolina - Greenville, South Carolina

Charles Crawford Cox

General Surgery

University of South Alabama Hospitals -

Mobile, Alabama

Agam Dhawan

Psychiatry

Western Michigan University Stryker School of Medicine - Kalamazoo, Michigan

Harrison Powell Dilworth*

Family Medicine

Eglin Air Force Base - Destin, Florida

William Charles Gambla*

Internal Medicine (2019)

Ophthalmology (2020)

University of Tennessee College of Medicine -

Memphis, Tennessee

Jonathan Taylor Grammer

Emergency Medicine

West Virginia University School of Medicine -

Morgantown, West Virginia

Alexis Ivana Griffin

Obstetrics & Gynecology

Tufts Medical Center - Boston, Massachusetts

Seth Kendal Hill*

Internal Medicine (2019)

Loyola University Medical Center -

Maywood, Illinois

Diagnostic Radiology (2020)

Northwestern - Chicago, Illinois

Chase Lee Hofman

General Surgery-Preliminary

University of Florida College of Medicine -Jacksonville, Florida



Charquincy D. Hollowell

Family Medicine
Baptist Memorial Hospital Memphis, Tennessee

Daniel Brett Jackson

Pathology-Anatomic and Clinical Brookwood Baptist Health -Birmingham, Alabama

Laura Elizabeth Johnson

Family Medicine
University of Tennessee College of Medicine Memphis, Tennessee

Jonathan David Jones

Obstetrics & Gynecology University of South Alabama Hospitals -Mobile, Alabama

Joshua Keith Kay

Otolaryngology Tulane University School of Medicine -New Orleans, Louisiana

Connor William Kimbrell

Emergency Medicine
University of Tennessee College of Medicine Chattanooga, Tennessee

Alex Koichi

Diagnostic Radiology
University of Arkansas College of Medicine Little Rock, Arkansas

Maelynn La

Internal Medicine
Tulane University School of Medicine New Orleans, Louisiana

Christopher Henry Lasecki

Internal Medicine (2019) Ophthalmology (2020) LSU School of Medicine -New Orleans, Louisiana

Peter Yong Joon Lee

Psychiatry
University of South Alabama Hospitals Mobile, Alabama

Robert William Lightfoot

General Surgery
Charleston Area Medical Center/WV University
- Charleston, West Virginia



Charlotte Carolyn Linder

Family Medicine University of Alabama School of Medicine -Huntsville, Alabama

Xiaoyin Tina Lu

Obstetrics & Gynecology-Preliminary New Hanover Regional Medical Center -Wilmington, North Carolina

Forrest Michael Lyon

Family Medicine North Mississippi Medical Center -Tupelo, Mississippi

Matthew Hobart Mardis

Anesthesiology University Hospital - Columbia, Missouri

Imran Qasim Mohiuddin

Internal Medicine Jackson Memorial Hospital - Miami, Florida

John Emerson Morgan*

Internal Medicine (2019) Ophthalmology (2020) LSU School of Medicine -New Orleans, Louisiana

David Christopher Mulkey

Family Medicine
University of Tennessee College of Medicine Chattanooga, Tennessee

Audrey Marie Murphy**

Obstetrics & Gynecology University of South Alabama Hospitals -Mobile, Alabama

Christopher Charles Musselwhite

Emergency Medicine University of South Alabama Hospitals -Mobile, Alabama

Peter Cliford Oakes

General Surgery-Preliminary
University of South Alabama Hospitals Mobile, Alabama

Davis Michael O'Brien

General Surgery-Preliminary Medical College of Georgia - Augusta, Georgia

Mazen Bassam Omar

Psychiatry University of South Alabama Hospitals -Mobile, Alabama

Sana Ozair

Internal Medicine University of South Alabama Hospitals -Mobile, Alabama

William Henry Parker VI

Internal Medicine Cleveland Clinic Foundation - Cleveland, Ohio



Vivek Hitesh Patel

Internal Medicine (2019)
Neurology (2020)
Virginia Commonwealth University Health
System - Richmond, Virginia

Dalton Thomas Patterson*

Internal Medicine University of Texas Southwestern Medical School - Dallas, Texas

Vikash Pernenkil

Family Medicine Kaiser Permanente - San Diego, California

Ana Davette Perry

Obstetrics & Gynecology University Hospital - Jackson, Mississippi

Sriharsha Rallapalle

Pediatrics University of South Alabama Hospitals -Mobile, Alabama

Fareed Aref Rifai

Internal Medicine (2019)
Ophthalmology (2020)
Tulane University School of Medicine New Orleans, Louisiana

Andrew Glen Robinson

Family Medicine Naval Medical Center - Camp Lejeune, North Carolina

Matthew James Robson* **

Internal Medicine
University of Texas Southwestern Medical
School - Dallas, Texas

John David Roveda, Jr.*

Internal Medicine (2019)
University of South Alabama Hospitals Mobile, Alabama
Radiation Oncology (2020)
University of Alabama Medical Center Birmingham, Alabama

Lydia Lea Sandy

Pediatrics
University of Texas Southwestern Medical
School - Dallas, Texas

Kristen Mariah Sankey

Obstetrics & Gynecology University of Texas Medical School -Houston, Texas

Alan Price Schumann**

Internal Medicine San Antonio Military Medical Center -San Antonio, Texas

Ryan David Screven*

Neurological Surgery University of South Florida Morsani College of Medicine - Tampa, Florida

Emily Morgan Smith*

General Surgery University of South Alabama Hospitals -Mobile, Alabama

Kristen Leigh Smith

Obstetrics & Gynecology Madigan Army Medical Center -Tacoma, Washington

Jason Robert Snider

General Surgery-Preliminary Brookwood Baptist Health -Birmingham, Alabama

Trevor Chalk Stevens* **

Internal Medicine Vanderbilt University Medical Center -Nashville, Tennessee

Kasey Amber Stoutin*

Internal Medicine University of Utah Afliated Hospitals -Salt Lake City, Utah

William McKinley Teachey

Orthopaedic Surgery Wright State University Boonshoft School of Medicine - Dayton, Ohio

Ashleigh Mei Tomkovich

Pathology San Antonio Military Medical Center -San Antonio, Texas

Alisa Tnhu Trinh

Psychiatry
State University of New York Upstate Medical
University - Syracuse, New York



Alexandra Baxter Van Haneghan

Anesthesiology University of Alabama Medical Center -Birmingham, Alabama

Hilda Antranette Watkins**

Emergency Medicine
University of Tennessee College of Medicine Chattanooga, Tennessee

Jonathon David Whitehead**

Orthopaedic Surgery Medical College of Georgia - Augusta, Georgia

Anna Williams Zampese

Psychiatry San Antonio Military Medical Center -San Antonio, Texas

Perrin Fant Windham

Pediatrics
University of Tennessee College of Medicine Chattanooga, Tennessee

Kang Rui Xiang

Internal Medicine
Wake Forest Baptist Medical Center Winston-Salem, North Carolina

Amanda Jacqueline Zayek

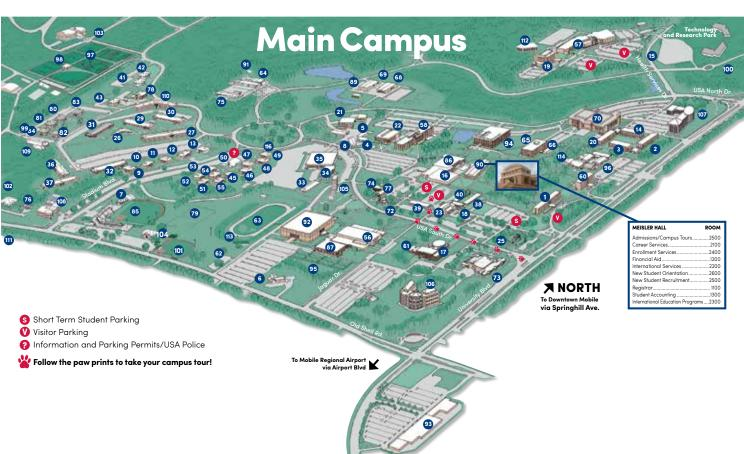
Pediatrics

Duke University Medical Center Durham, North Carolina

*Alpha Omega Alpha Honor Medical Society
**Arnold P. Gold Humanism Honor Society

2019- 2020 ACADEMIC CALENDAR —

FALL		SPRING	
06-07-19	M3 Case Report Symposium	01-02-20	Spring semester begins for MI,
06-15-19	White Coat Ceremony (Class of		M2 and M3 (Tuition Due)
	2021)	01-06-20	Spring semester begins for M4
06-17-19	Third-year Orientation (all week)		(Tuition Due)
06-24-19	Fall semester begins for M3	01-20-20	Martin Luther King Jr. holiday for
	(Tuition Due)		$\mathrm{M1},\mathrm{M2}$ and $\mathrm{M3}$
07-01-19	Fall semester begins for M4	02-24-20	Spring Break for M1 and M2
	(Tuition Due)	02-25-20	Mardi Gras holiday for M1, M2 $$
07-04-19	Independence Day holiday		and M3
	(M3 only)	02-26-20	Spring Break for M1 and M2 $$
07-26-19	Research Day	02-27-20	Classes resume for M1 and M2 $$
07-29-19	Orientation Week for M1	03-20-20	Match Day
08-05-19	Fall semester begins for M1 and	04-06-20	Fall Semester 2020 Registration
	M2 (Tuition Due)	04-26-20	Last day of spring semester
09-02-19	Labor Day holiday for M1, M2		for M4
	and M3	05-01-20	Last day of spring semester for
11-04-19	PPD and flu vaccine deadline for		M2
	2019 - 2020 academic year	05-01-20	OSCE 4 (M2) (May 1, 4 & 5)
11-11-19	Registration for all classes begins	05-08-20	Honors Convocation
	for Spring Semester 2020	05-09-20	Graduation
11-27-19	Thanksgiving holidays for	05-11-20	Step 2CS cases (M3) (May 11-13)
	$\mathrm{M1,M2}$ and $\mathrm{M3.Time}$ off for $\mathrm{M4}$ is	05-19-20	OSCE 2 (M1) (May 19-21)
	at the discretion of the individual	05-22-20	Last day of spring semester
	attending		for M1
12-02-19	Classes resume for M1, M2	05-25-20	Memorial Day holiday for M3
	and M3	05-26-20	OSCE 5 (M3) (May 26-29 &
12-04-19	OSCE 1 (M1) (Dec. 4-6)		June 1)
12-06-19	Last day of fall semester for M3	06-12-20	Last day of spring semester
12-13-19	Last day of fall semester for M4		for M3
12-16-19	OSCE 3 (M2) (Dec. 16-18)	06-15-20	Third-year Orientation for rising
12-18-19	Last day of fall semester for		M3 class (all week) (Class of
	M1 and M2		2022)
		06-20-20	White Coat Ceremony (Class of
			2022)



ALPHABETICAL LISTING OF FACILITIES

Academic Services Center	
Alpha Gamma Delta Sorority House	
Alpha Hall East	2
Alpha Hall South	3
Alpha Omicron Pi Sorority House	81
Alumni Hall	74
Archaeology Building	8
Archaeology Lab 1	4
Archaeology Lab 2	5
Athletics Annex	33
Azalea Hall	27
Baptist Student Center	6
Band Practice Field Pavillion	113
Baseball Field House	7
Beta Apartment Residence Hall 1	9
Beta Apartment Residence Hall 2	10
Beta Apartment Residence Hall 3	11
Beta Apartment Residence Hall 4	12
Beta Apartment Residence Hall 5	13
Bookstore	16
Central Services Admin Building	20
Central Utilities Plant	21
Charles M. Baugh Biomedical Library	14
Chemistry Building	22
Chi Omega Sorority House	82
Communication Building	34
Computer Services Center	23
Construction Svcs & Facilities Stockroom.	69
Delta Commons	26
Delta Residence Hall 3	29
Delta Residence Hall 4	30
Delta Residence Hall 5	31
Delta Residence Hall 6	32
Development and Services Building	18
Dining Facility	109
Education and Outreach Building	19
Educational Services Building	40
Epsilon Residence Hall 1	36
Epsilon Residence Hall 2	37
F.P. Whiddon Administration Building	1
Faculty Club	111

ootball Fieldhouse103	
Gamma Residence Hall 545	
Gamma Residence Hall 646	
Gamma Residence Hall 747	
Gamma Residence Hall 848	
Gamma Residence Hall 949	
Samma Residence Hall 051	
Gamma Residence Hall 152	
Samma Residence Hall 253	
Gamma Residence Hall 354	
Samma Residence Hall 455	
Glass Arts Building114	
Grounds	
Health, Kinesiology and Sport Building56	
Health Sciences Building107	
Humanities Building58	
nnovation in Learning Center38	
ntramural Field House98	
ntramural Fields97	
aguar Track63	
Cappa Alpha Fraternity House42	
Cappa Delta Sorority House83	
appa Sigma Chapter Room116	
aboratory of Infectious Diseases112	
aidlaw Performing Arts Center73	
ife Sciences Building65	
ife Sciences Lecture Hall66	
Maintenance Garage68	
Marching Band Drill Field62	
Marx Library94	
Nathematical Sciences and	
Physics Building60	
Medical Sciences Building70	
Neisler Hall90	
Aitchell Center92	
Aitchell College of Business17	
Aitchell Learning Resource Center61	
Nobile Townhouse72	
Moulton Tower and Alumni Plaza105	
Outdoor Recreation76	

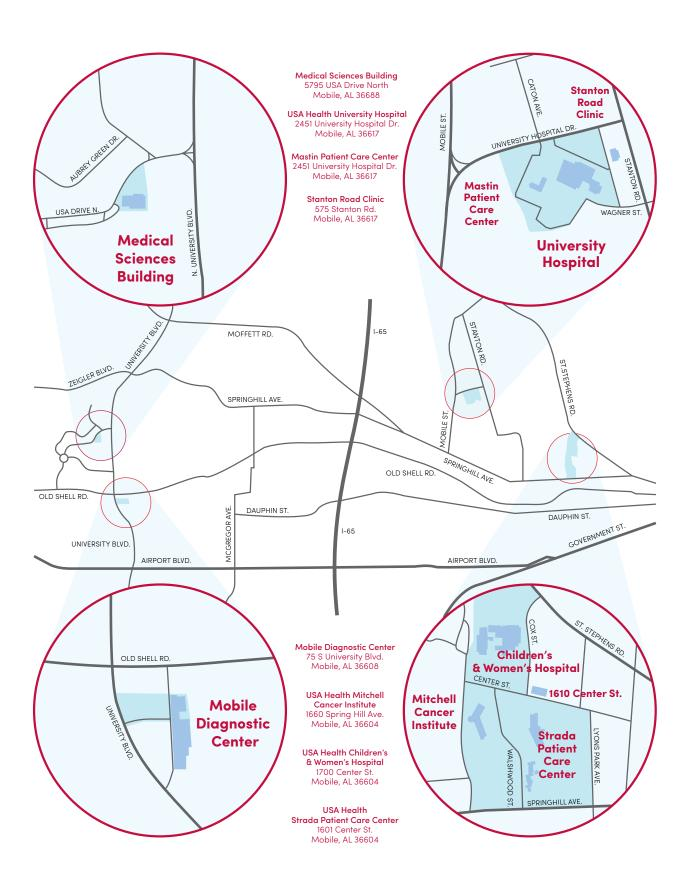
Phi Mu Sorority House84
Pi Kappa Alpha Fraternity House41
Pi Kappa Phi Fraternity House43
Property Inventory Warehouse64
Science Laboratory Building35
Seaman's Bethel Theatre/
Honors College77
Shelby Hall106
Sigma Chi Fraternity House78
Soccer Fields79
Softball Field101
Softball/Soccer Fieldhouse104
Stanky Field85
Stokes Hall110
Student Center86

Student Health Center	39
Student Recreation Center	10
Technology and Research Park	100
Technology and Research Park, Bldg III	57
Telecommunications Building	8
The Grove	10
Tholos of Delphi Replica	2
Transportation Services	99
Treatment Storage & Disposal	9
University Commons	9
USA Mail Hub	11
USA Police/Beta-Gamma Commons	50
USA/BMA Dialysis Center	1
Varsity Tennis Courts	9
Visual Arts Complex	96

COLLEGES AND SCHOOLS

COLLEGES AND SCHOOLS	
Pat Capps Covey College of Allied Health Professions (251) 445–9260 3028 Health Sciences Building	107
College of Arts and Sciences(251) 460–6282 118 Humanities Building	58
Mitchell College of Business	17
College of Education and Professional Studies(251) 380-2738 3600 University Commons	93
College of Engineering(251) 460-6410 2114 Shelby Hall	106
College of Medicine(251) 341-3030 5795 USA Drive North	20
College of Nursing	107
Graduate School(251) 460-6310 301 F. P. Whiddon Administration Building	
Honors College	77
School of Computing(251) 460-6390 2101 Shelby Hall	106

USA HEALTH CAMPUSES



POLICY OF NONDISCRIMINATION

The University of South Alabama and its colleges and subdivisions follow a policy of nondiscrimination on the basis of race, color, national origin, sex, pregnancy, sexual orientation, gender identity, gender expression, religion, age, genetic information, disability, protected veteran status or any other applicable legally protected basis. The University of South Alabama does not discriminate in its student and employment practices in violation of any applicable laws. The University of South Alabama is an Equal Opportunity/Equal Access educational institution. The University of South Alabama does not discriminate on the basis of disability. No otherwise qualified person with a disability, solely on the basis of such disability, will be excluded from participation in, be denied the benefits of, or be subjected to discrimination in the administration of any educational program or activity including admission or access thereto or in treatment or employment therein by the University of South Alabama.

Compliance with 1973 Rehabilitation Act and the ADA of 1990

The University of South Alabama complies with Section 504 of the Rehabilitation ACT of 1973 and the ADA of 1990 as amended. Any questions relating to the accessibility should be directed to the Manager, Special Student Services, Student Center, Room 270, (251) 460-7212.

Bulletin 2019-2020
University of South Alabama College of Medicine
Division of Medical Education
Medical Sciences Building
5795 USA Drive North
Mobile, Alabama 36688-0002
(251) 461-1413
www.southalabama.edu/colleges/com

The University of South Alabama reserves the right to make changes in course offerings, curricula, academic policies, tuition and fee schedules and other rules and regulations affecting students in order to correct errors, omissions, inconsistencies or changes required by regulatory, accrediting and/or other governing bodies as necessary. Date of effectiveness and interpretation of said rules, regulations and policies are within the sole discretion of the University. These changes will apply to students who are enrolled at the time of the change, as well as those who will become enrolled in the future.

The University of South Alabama is an EO/AA employer and does not discriminate on the basis of race, color, national origin, sex, pregnancy, sexual orientation, gender identity, gender expression, religion, age, genetic information, disability, protected veteran status or any other applicable legally protected basis.